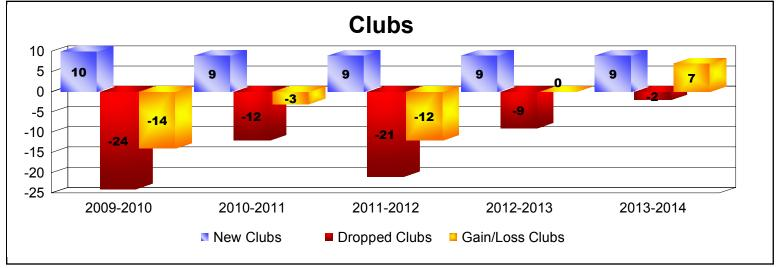
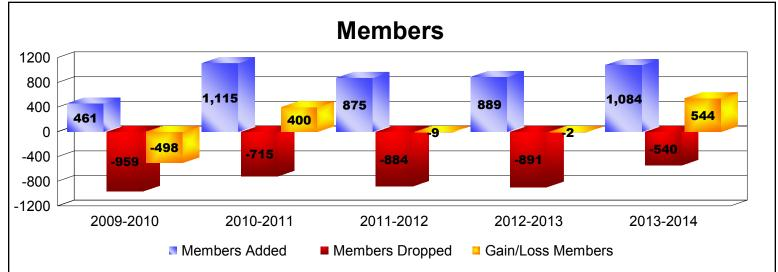
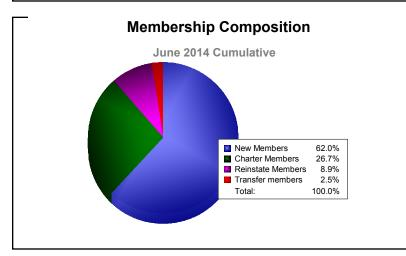
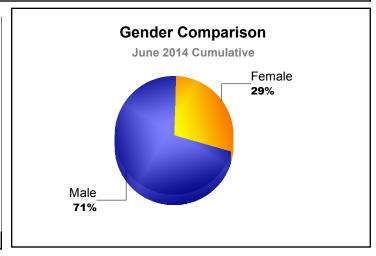
District 321A3 As of June 2014 Cumulative

Year	New Clubs	Dropped Clubs	Gain/ Loss Clubs	New Members	Charter Members	Reinstate Members	Transfer Members	Total Member Added	Total Members Dropped	Gain/ Loss Members
2009-2010	10	-24	-14	143	203	109	6	461	-959	-498
2010-2011	9	-12	-3	444	180	488	3	1115	-715	400
2011-2012	9	-21	-12	428	190	243	14	875	-884	-9
2012-2013	9	-9	0	396	193	273	27	889	-891	-2
2013-2014	9	-2	7	672	289	96	27	1084	-540	544
Average	9	-14	-4	417	211	242	15	885	-798	87









MBR0065 Page 1 of 1 9/2/2014 12:30:22PM